

Micro Commercial Components



Micro Commercial Components 130 W Cochran St, Unit B Simi Valley, CA 93065 Tel:818-701-4933

MMDT5451

Features

- Lead Free Finish/RoHS Compliant ("P" Suffix designates RoHS Compliant. See ordering information)
 One 5551-Type NPN ,One 5401-Type PNP
 Epoxy meets UL 94 V-0 flammability rating
 Moisure Sensitivity Level 1

- Marking:KNM Halogen free available upon request by adding suffix "-HF"

Maximum Ratings @ 25°C Unless Otherwise Specified

Symbol	Parameter	Rating	Unit
V_{CEO}	Collector-Emitter Voltage	160	V
V_{CBO}	Collector-Base Voltage	180	V
V_{EBO}	Emitter-Base Voltage	6	V
Ic	Collector Current-Continuous	0.2	Α
Pc	Collector Dissipation	0.2	W
RthJA	Thermal Resistance Junction to Ambient Air	625	W
T_J	Operating Junction Temperature	-55 to +150	$^{\circ}\!\mathbb{C}$
T _{STG}	Storage Temperature	-55 to +150	$^{\circ}\!\mathbb{C}$

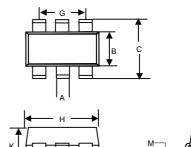
Electrical Characteristics @ 25°C Unless Otherwise Specified

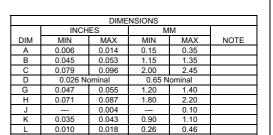
NPN 5551 Section

Symbol	Parameter	Min	Max	Units
$V_{(BR)CEO}$	Collector-Emitter Breakdown Voltage (I _C =1mAdc, I _B =0)	160		Vdc
$V_{(BR)CBO}$	Collector-Base Breakdown Voltage (I _C =100µAdc, I _E =0)	180		Vdc
V _{(BR)EBO}	Collector-Emitter Breakdown Voltage (I _E =10µAdc, I _C =0)	6		Vdc
I _{CBO}	Collector Cutoff Current (V _{CB} =120Vdc,I _E =0)		0.05	μAdc
I _{EBO}	Emitter Cutoff Current (V _{EB} =4Vdc,I _C =0)		0.05	μAdc
h _{FE}	DC Current Gain (I_c =1mAdc, V_{CE} =5Vdc) (I_c =10mAdc, V_{CE} =5Vdc) (I_c =50mAdc, V_{CE} =5Vdc)	80 100 30	300 	
V _{CE(sat)}	Collector-Emitter Saturation Voltage (I _C =10mAdc, I _B =1mAdc) (I _C =50mAdc, I _B =5mAdc)		0.15 0.2	Vdc
$V_{BE(sat)}$	Base-Emitter Saturation Voltage (I_c =10mAdc, I_B =1mAdc) (I_c =50mAdc, I_B =5mAdc)		1.0 1.0	Vdc
f⊤	Current Gain-Bandwidth Product (V _{CE} =10Vdc, I _C =10mAdc, f=100MHz)	100	300	MHz
$C_{ m obo}$	Output Capacitance (V _{CB} =10Vdc, f=1MHz, I _E =0)		6.0	pF
NF	Noise Figure (V _{CE} =5V,I _C =200μA, R _S =1Kohm, f=1KHz)		8.0	dB

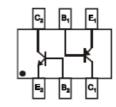
NPN/PNP **Plastic-Encapsulate Transistors**

SOT-363





0.006



E1, B1, C1 = PNP 5401 E2, B2, C2 = NPN 5551



Maximum Ratings @ 25°C Unless Otherwise Specified

PNP 5401 Section

Symbol	Parameter	Rating	Unit
V_{CEO}	Collector-Emitter Voltage	-150	V
V_{CBO}	Collector-Base Voltage	-160	V
V_{EBO}	Emitter-Base Voltage	-5	V
Ic	Collector Current-Continuous	-0.2	Α
Pc	Collector Dissipation	0.2	W
RthJA	Thermal Resistance Junction to Ambient Air	625	W
TJ	Operating Junction Temperature	-55 to +150	$^{\circ}\!\mathbb{C}$
T _{STG}	Storage Temperature	-55 to +150	$^{\circ}\!\mathbb{C}$

Electrical Characteristics @ 25°C Unless Otherwise Specified $\,$

PNP 5401 Section

Symbol	Parameter	Min	Max	Units
$V_{(BR)CEO}$	Collector-Emitter Breakdown Voltage (I _C =-1mAdc, I _B =0)	-150		Vdc
$V_{(BR)CBO}$	Collector-Base Breakdown Voltage (I _C =-100µAdc, I _E =0)	-160		Vdc
$V_{(BR)EBO}$	Collector-Emitter Breakdown Voltage (I _E =-10µAdc, I _C =0)	-5		Vdc
I _{CBO}	Collector Cutoff Current (V _{CB} =-120Vdc,I _E =0)		-50	nAdc
I _{EBO}	Emitter Cutoff Current (V _{EB} =-3Vdc,I _C =0)		-50	nAdc
h _{FE}	DC Current Gain (I_C =-1mAdc, V_{CE} =-5Vdc) (I_C =-10mAdc, V_{CE} =-5Vdc) (I_C =-50mAdc, V_{CE} =-5Vdc)	50 100 50	300 	
V _{CE(sat)}	Collector-Emitter Saturation Voltage (I_c =-10mAdc, I_B =-1mAdc) (I_c =-50mAdc, I_B =-5mAdc)		-0.2 -0.5	Vdc
$V_{BE(sat)}$	Base-Emitter Saturation Voltage (I _C =-10mAdc, I _B =-1mAdc) (I _C =-50mAdc, I _B =-5mAdc)		-1.0 -1.0	Vdc
f⊤	Current Gain-Bandwidth Product (V _{CE} =-10Vdc, I _C =-10mAdc, f=100MHz)	100	300	MHz
C_{obo}	Output Capacitance (V _{CB} =-10Vdc, f=1MHz, I _E =0)		6.0	pF
NF	Noise Figure (V _{CE} =-5V,I _C =-200μA,R _S =10ohm, f=1KHz)		8.0	dB



Ordering Information:

Device	Packing
Part Number-TP	Tape&Reel 3Kpcs/Reel

Note: Adding "-HF" suffix for halogen free, eg. Part Number-TP-HF

IMPORTANT NOTICE

Micro Commercial Components Corp. reserves the right to make changes without further notice to any product herein to make corrections, modifications, enhancements, improvements, or other changes. **Micro Commercial Components Corp.** does not assume any liability arising out of the application or use of any product described herein; neither does it convey any license under its patent rights, nor the rights of others. The user of products in such applications shall assume all risks of such use and will agree to hold **Micro Commercial Components Corp.** and all the companies whose products are represented on our website, harmless against all damages.

LIFE SUPPORT

MCC's products are not authorized for use as critical components in life support devices or systems without the express written approval of Micro Commercial Components Corporation.

CUSTOMER AWARENESS

Counterfeiting of semiconductor parts is a growing problem in the industry. Micro Commercial Components (MCC) is taking strong measures to protect ourselves and our customers from the proliferation of counterfeit parts. MCC strongly encourages customers to purchase MCC parts either directly from MCC or from Authorized MCC Distributors who are listed by country on our web page cited below. Products customers buy either from MCC directly or from Authorized MCC Distributors are genuine parts, have full traceability, meet MCC's quality standards for handling and storage. MCC will not provide any warranty coverage or other assistance for parts bought from Unauthorized Sources. MCC is committed to combat this global problem and encourage our customers to do their part in stopping this practice by buying direct or from authorized distributors.